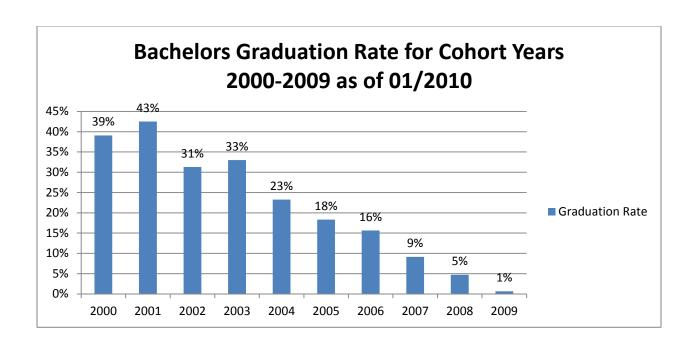
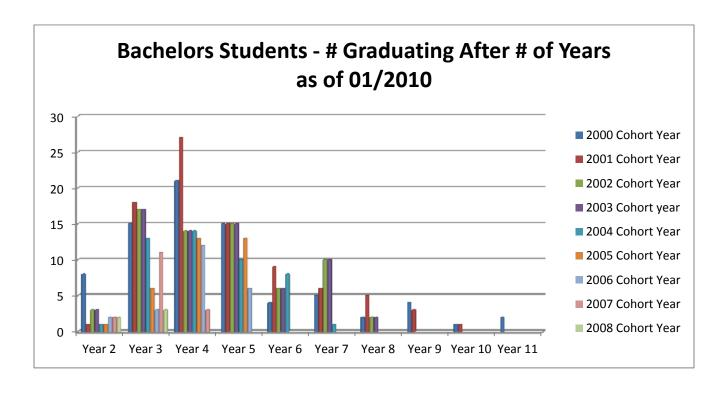
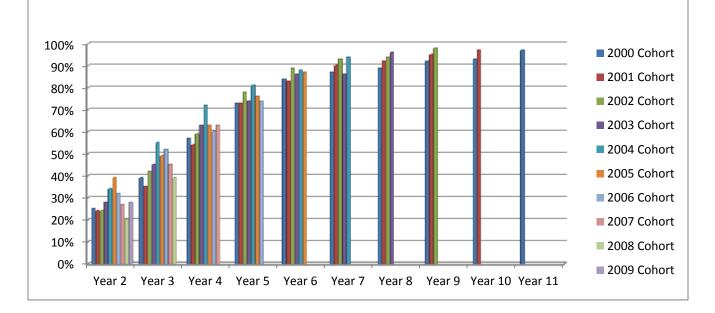
Bachelors Graduation, Dropout, & Retention Rates



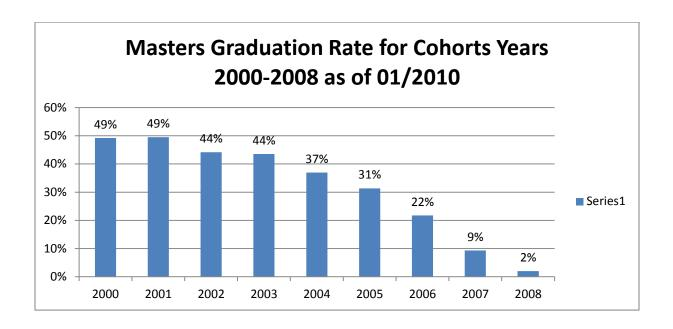


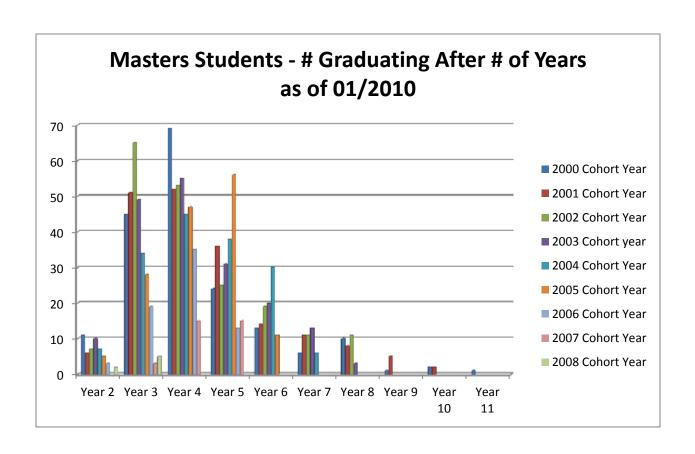
Bachelors Drop Out Rate for Cohort Years 2000-2009 as of 01/2010

This chart illustrates the number of students no longer taking classes after the indicated number of years of beginning their class work.



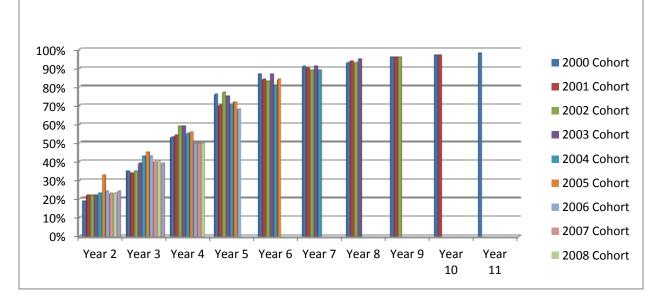
Masters Graduation, Dropout, & Retention Rates





Masters Drop Out Rate for Cohort Years 2000-2009 as of 01/2010

This chart illustrates the number of students no longer taking classes after the indicated number of years of beginning their class work.



New Orleans Baptist Theological Seminary

Ph.D./Ed.D./D.M.A. Graduates Holding or Having Held Full-time Academic Appointments

Rev. date: 2/15/2012

Major	Graduates 1970-79	Graduates 1980-89	Graduates 1990-99	Graduates 2000-2009	Graduates 2010-2019
Christian Education	3	9	10	9	1
Church History	2	3	2	1	
Church Music	3	4	7	2	
Evangelism		2	4	1	
Missions			1	1	
New Testament	9	9	11	3	
Old Testament	6	10	6	5	1
Preaching	3	4	4	3	
Psychology and Counseling	3	4	6	7	
Theology	4	2	2	2	
Total Full-Time Acad. Appts. By Cat.	33	47	53	34	2
Total Graduates from NOBTS	149	174	152	117	17
Percentage of NOBTS Graduates in Full- Time Acad. Appointments by Decade	22%	27%	35%	29%	12%
Total Full-Time Acad. Appts.	169				
Total % Full-Time Acad. Appts.	169/609 = 28%				